

EDUCATE. CONNECT. GROW.



Certification Revenue Options

EDUCATE, CONNECT, GROW.

Presented by

Cylenthia Hoyrd, Interim Director



John Whitmire Mayor

Cylenthia Hoyrd
Interim Director

611 Walker, 7th Floor Houston, TX 77002 www.houstontx.gov/**obo**

T. 832.393.0600 F. 832.393.0646

Vision and Mission



VISION

The Office of Business Opportunity's (OBO) vision is to elimina systemic barriers to prosperity and economic opportunity in the Greater Houston region.



MISSION

The Office of Business Opportunity is committed to cultivating an inclusive and competitive economic environment in the City of Houston by promoting the success of small businesses and developing Houston's workforce, with a special emphasis on historically underutilized businesses and disenfranchised individuals.

Key Objectives: Educate, Connect & Grow Businesses



Certifications and Designations: Building the City's Supplier Diversity Pipeline

Minority Business Enterprise 4,165 Women Business Enterprise 2,457 Small Business Enterprise 2,013

Persons with
Disabilities Business
Enterprise
143

Disadvantaged
Business Enterprise
_____1,361

Airport Concessions Disadvantaged Business Enterprise 323

Historically Underutilized Business 1,328 LGBT Business
Enterprise (provided by NGLCC)
22

Hire Houston First (Local Preference Program) 1,679



Agencies Utilizing the Certifications

Certifications accepted by:



HARRISHEALTH





PORT HOUSTON®









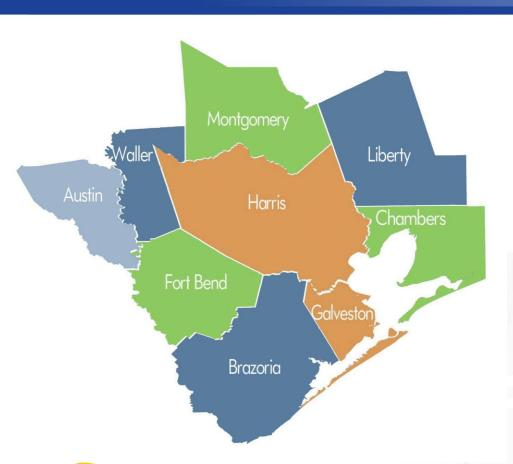








OBO Certifications Service Counties

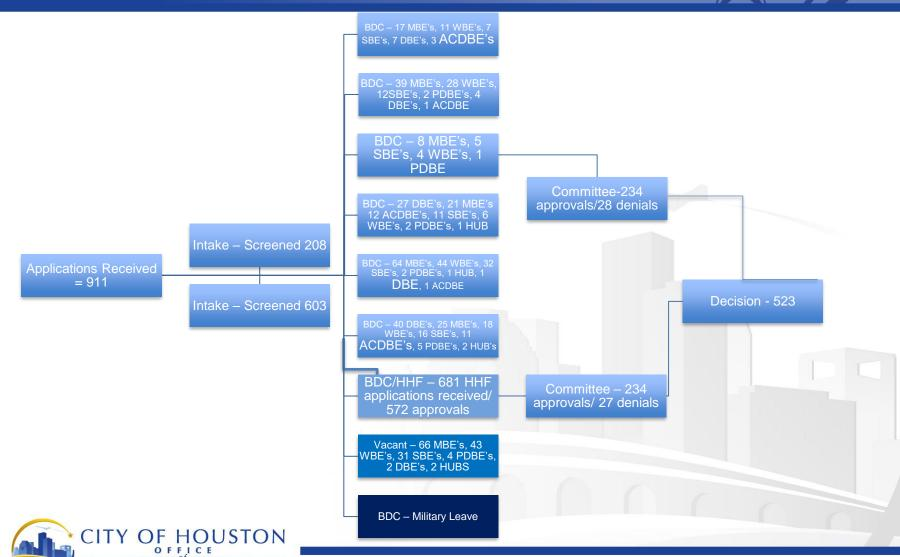


- AUSTIN
- BRAZORIA
- CHAMBERS
- FORT BEND.
- GALVESTON
- HARRIS
- LIBERTY
- MONTGOMERY
- SAN JACINTO
- WALLER



The Process: Staff Flow





BUSINESS OPPORTUNITY

Impacting Timeline: Application Volume

High Volumes of Applications

- FY23: 810 New Certification Applications (9% increase from FY22)
- FY24: 911 New Certification Applications (12.35% increase from FY23)
- FY24: 2586 Renewal Applications (55% increase from FY23)

Additional BDC Requests

- Expansion requests
- Changes in circumstances:
 - Ownership
 - Management and Control
 - General Inquiries



Impacting Timeline: Staff Salaries





City of Houston - \$51,000

Port Houston - \$70,000





METRO- \$65,000 - \$70,000

State of Texas HUB - \$81,500

- Employee retention/PAY/medical leave/military leave
- High turnover creates increased workloads & backlog



Improvements



- Interviews only when necessary.
- Site visits only for DBE or if necessary.
- Denial issued immediately due to size/licensure.
- Desk audit reduced to 1 point of contact vs 3 points; contact by phone or email.
- Change request other than ownership/management/control processed by Intake.
- Interstate DBE/ACDBE now processed at Intake.
- Filled vacancies.





Production



Actual

- Free Certification = Increased Volume
- ➤ 421 Applications Pending = Backlog
- 130 Renewals Pending = Backlog
- Average Timeline (New) ~ 149 Days
- Average Timeline (Renewals) ~ 44 days
- > \$0 Revenue = \$0
- High Turnover = Backlog

Reimagined

- Vendor Fees = Reduced Volume
- Local Agency Fees = Increased Staff
- Increased Staff = Higher Production
- Competitive Salary = Retention
- Reassessing Policies = Production
- Reduced Backlog ~ 45-60 Days
- Funds must be allocated to OBO





EDUCATE. CONNECT. GROW.

Application Fees Comparison

Houston Minority Supplier Development Council (HMSDC) By Revenue

Revenue	Certification Fee
Less than \$1M	\$400
\$1M - \$9.99M	\$650
\$10M - \$49.9M	\$1,050
\$50M and above	\$1,400
Expedited Processing Fee	\$350 Additional

North Central Texas Regional Certification Agency (NCTRCA) By Certification Type

Certification Type	Certification Fee	
1 st Type	\$150	
2 nd Type	\$100 Additional	
3 rd Type	\$75 Additional	
4 th Type	\$75 Additional	
Out of Jurisdiction Fee	\$250 Additional	
Renewal Fee	\$75 for Each Type	



Proposed Application Fees

Certification Type	Proposed Certification Fee
1 st Type	\$200
2 nd Type	\$50 Additional
3 rd Type	\$50 Additional
4 th Type	\$50 Additional
Renewal Fee	\$75 for Each Type





Application Fees Projections



BASED ON FY23

1 st Type: 521 x \$200	\$104,200
2 nd Type: 364 x \$50	\$18,200
3 rd Type: 188 x \$50	\$9,400
4 th Type: 35 x \$50	\$1,750
TOTAL	\$133,550

BASED ON FY24

1 st Type: 611 x \$200	\$122,200
2 nd Type: 334 x \$50	\$16,700
3 rd Type: 195 x \$50	\$9,750
4 th Type: 31 x \$50	\$1,550
TOTAL	\$150,200



Renewal Fees Revenue Projections



BASED ON FY23 RENEWALS	ALS	IEW	REN	FY23	ON	BASED
-------------------------------	-----	------------	------------	-------------	----	--------------

MBE	348 x \$75	\$26,100	
WBE	219 x \$75	\$16,425	
SBE	188 x \$75	\$14,100	
PDBE	35 x \$75	\$2,625	
TOTAL		\$59,250	

BASED ON FY24 RENEWALS

MBE	657 x \$75	\$49,275
WBE	363 x \$75	\$27,225
SBE	350 x \$75	\$26,250
PDBE	21 x \$75	\$1,575
TOTAL		\$104,325



Proposed Admin Fees

ADMIN FEES



Out of Jurisdiction Fee - \$250

Delist Fee - \$150

Expedited Processing Fee - \$325

Appeal Administrative Fee - \$150



Proposed Local & Public Agency Fee

\$100,000 Per Year for Use of Certifications

Harris County



State of Texas HUB



➤ METRO



Houston ISD



Port Houston



> Fort Bend ISD



TOTAL = \$600,000



Proposed Contract Compliance Fees

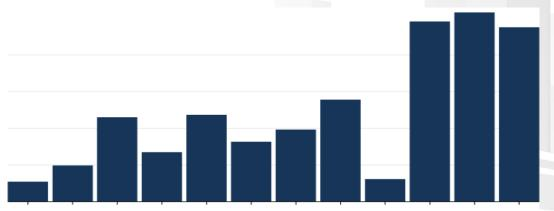
Mediation Services	\$350
B2GNow	\$150 Per Contract *1818 (Avg)
LCP Tracker Admin Fee	\$150 Per Contract *1818 (Avg)
Underpayment Penalties	Varies





Contract Compliance Projections

Service	Proposed Contact Compliance Fee
Mediation Services	\$5,250
B2GNow	\$272,700 *1818 (Except HCD)
LCP Tracker Adm Fee	\$272,700
Underpayment Penalties	\$250,000





Total Revenue Projections

FY 24 New Applications Processing Fees - \$150,200

FY 24 Renewals Processing Fees - \$104,325

Public Partnership Fees - \$600,000

Expediting Fees - \$32,500

Appeal Administrative/Informal Hearing Fees - \$3,600





Total Revenue Projections

Out of Jurisdiction Fee - No Data

Delist Fee - \$1,000

Mediation Fee - \$5,250

B2GNow Admin Fee - \$272,700

LCP Tracker Admin Fee - \$272,700

Underpayment Penalties - \$250,000



FY'26 Estimated Revenue Projections = \$1,692,275



Revenue vs Staffing vs Production

Revenue = All (\$1.6M) = 17 FTEs = 2,550 applications

Revenue = Agency Fees (\$600K) = 6 FTEs = 900 applications

Revenue = Certification Fees (\$255K) = 2.5 FTEs = 375 applications

Revenue = Compliance Fees (800K) = 8.0 FTEs = 1,200 applications





Thank You!

www.houstontx.gov/obo

EDUCATE, CONNECT, GROW.

Connect With Us:









John Whitmire

Mayor

Cylenthia Hoyrd
Interim Director

611 Walker, 7th Floor Houston, TX 77002 www.houstontx.gov/**obo**

T. 832.393.0600 F. 832.393.0646